# The Economics of Tobacco Taxation In Massachusetts

#### Frank J. Chaloupka

Director, ImpacTeen Project and International Tobacco Evidence Network Director, Health Policy Center University of Illinois at Chicago

fjc@uic.edu
www.impacteen.org
www.tobaccoevidence.net

March 6, 2008 Harvard University, School of Public Health

### **Overview**

- History/description of cigarette and other tobacco taxes in the US and states
- Review of evidence on the impact of taxes on prices and tobacco use
  - Consumption
  - Prevalence
  - Cessation
  - Initiation
- Brief review of evidence on the impact of earmarked tobacco taxes
- Myths and Facts about the "economic costs" of tobacco taxation and tobacco control

# Tobacco industry clearly understands the impact of tobacco taxation

"With regard to taxation, it is clear that in the US, and in most countries in which we operate, tax is becoming a major threat to our existence."

"Of all the concerns, there is one - taxation - that alarms us the most. While marketing restrictions and public and passive smoking (restrictions) do depress volume, in our experience taxation depresses it much more severely. Our concern for taxation is, therefore, central to our thinking...."

### Tobacco Taxation in the U.S.

- Federal cigarette tax
  - Specific (per unit) excise tax
  - initially adopted in 1864
  - Raised during war time/lowered during peace time
  - Set at 8 cents per pack in 1951
  - Doubled to 16 cents per pack in 1983
  - Currently 39 cents per pack
    - About 60% of inflation adjusted value of 1951 tax
- Other federal tobacco taxes
  - Specific excise taxes on most products, including cigars, pipe tobacco, chewing tobacco, snuff, and roll-your-own tobacco (and separately on rolling papers)
    - Generally lower than cigarette tax
    - Similar infrequent increases in taxes

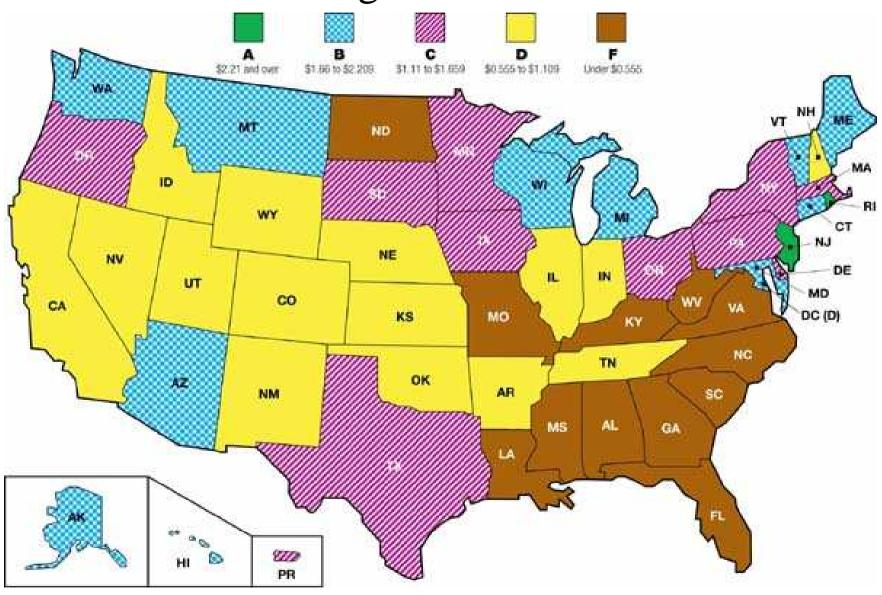
### Tobacco Taxation in the U.S.

- State cigarette taxes
  - First adopted by IA in 1921; NC last to adopt in 1969
  - Specific excise tax in all states
  - Currently: 7.0 cents/pack (SC) to \$2.575/pack (NJ)
    - Numerous state tax increases over past 5 years
  - Average \$1.11 per pack (33.5 cents in tobacco growing states; \$1.22 in other states)
  - Several proposing additional increases
  - Most states tax other tobacco products
    - Almost always an ad valorem tax (% of price)
  - Sales tax applied to tobacco products in most states

#### **Local Taxes**

- Many localities add additional tax
  - Typically a few cents/pack, with some exceptions:
    - » \$1.50 in New York City
    - » \$2.68 in Chicago/Cook county

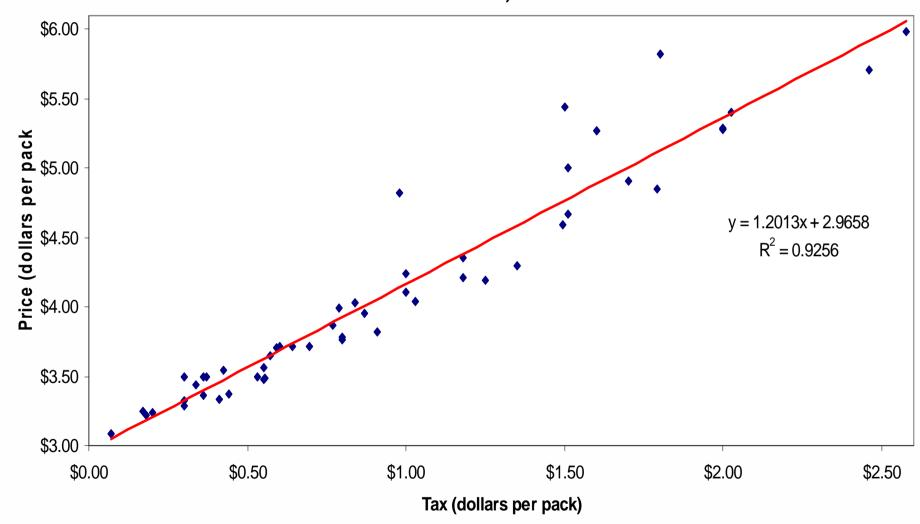
### State Cigarette Excise Taxes



As of 1/1/08

Source: American Lung Association

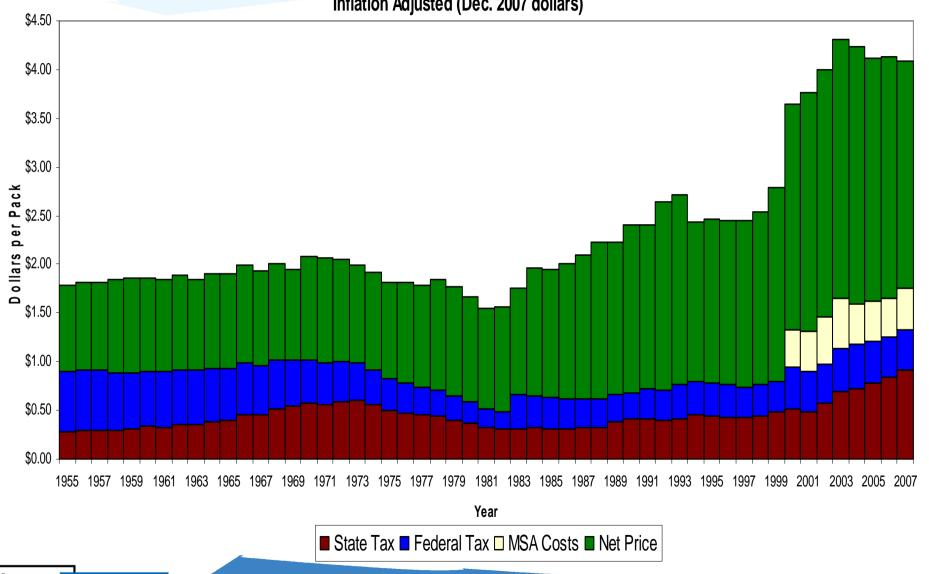
### State Cigarette Taxes and Prices, November 1, 2006





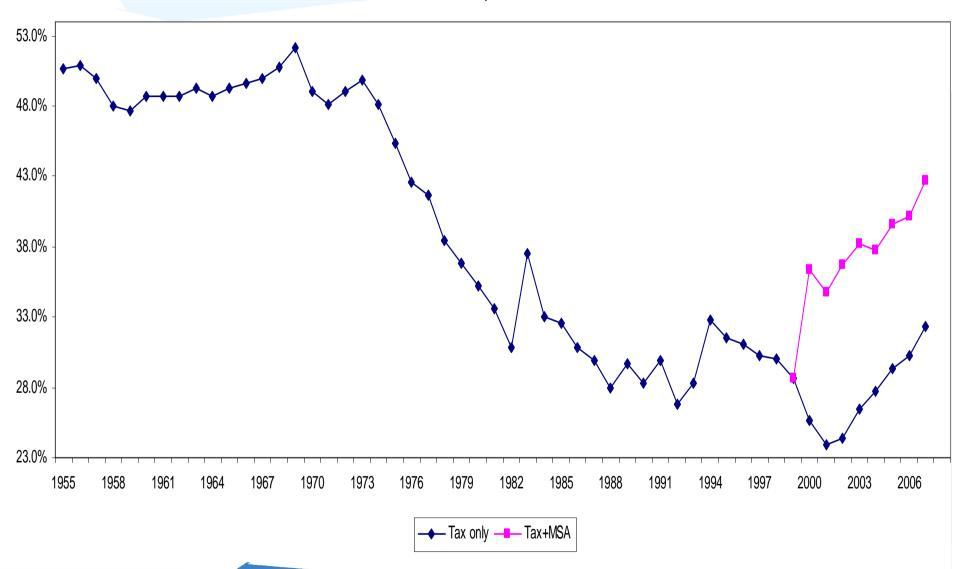
#### **Cigarette Taxes and Prices, 1976-2007**

Inflation Adjusted (Dec. 2007 dollars)



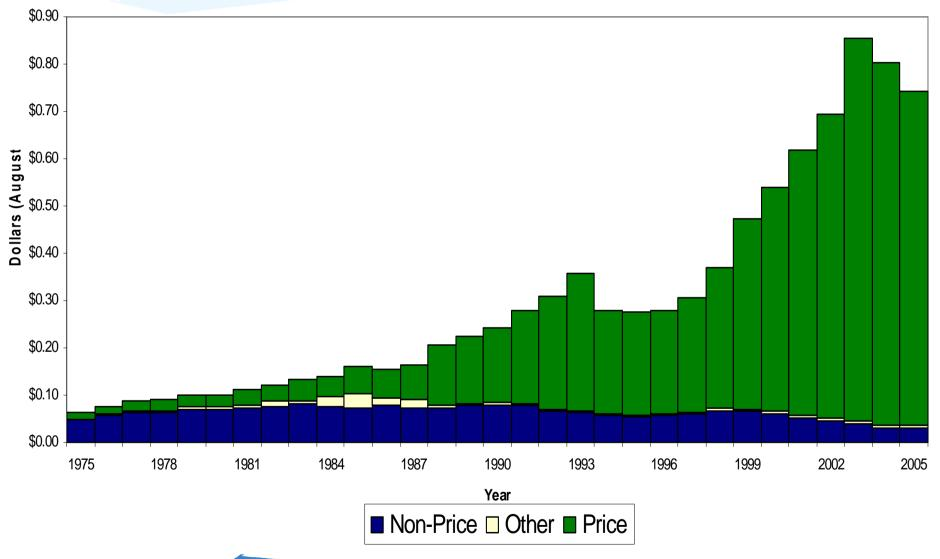


Tax as Percent of Price United States, 1955-2007





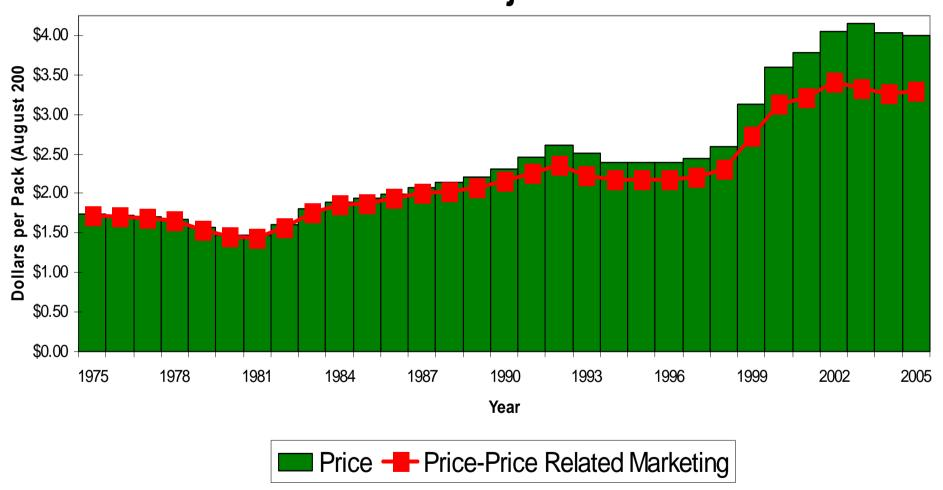
### Cigarette Marketing Expenditures per Pack Inflation Adjusted, 1975-2005





Source: Federal Trade Commission, 2005, and author's calculations

### **Average Cigarette Prices, 1975-2005 Inflation Adjusted**



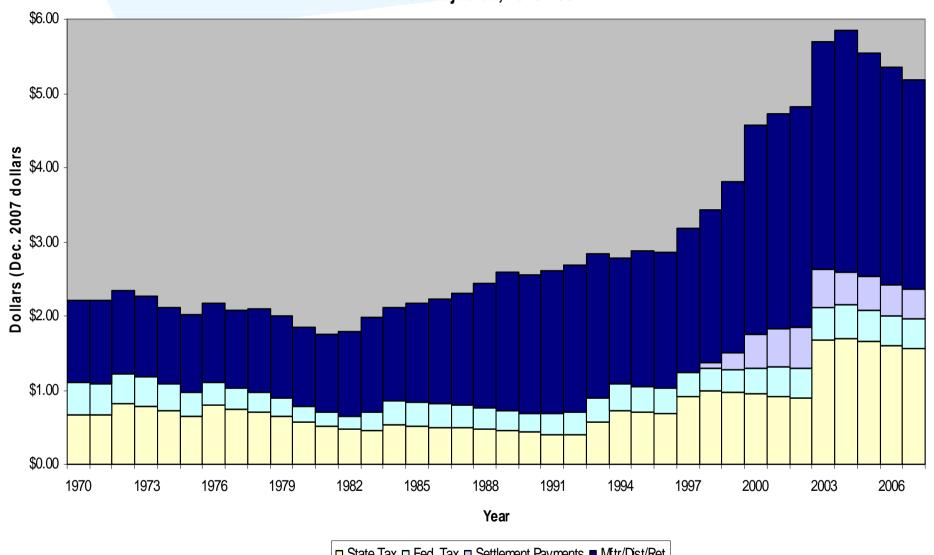


### **Tobacco Taxation in Massachusetts**

- Cigarette excise tax initially implemented in 1939:
  - 5 cents per pack
- Raised relatively frequently over time (compared to other states)
  - Most recent increase was from 76 cents to \$1.51 per pack on July 25, 2002
    - Previous increases from 26 to 51 cents (1/1/93) and 51 to 76 cents (10/1/96)
  - Currently 15<sup>th</sup> highest state cigarette tax
    - \$1.22 in non-tobacco; \$0.335 in tobacco
  - Tax on other tobacco products
    - 90% of wholesale price on snuff, chewing tobacco
    - 30% of wholesale price on cigars, smoking tobacco

#### **Components of Cigarette Prices in Masschusetts**

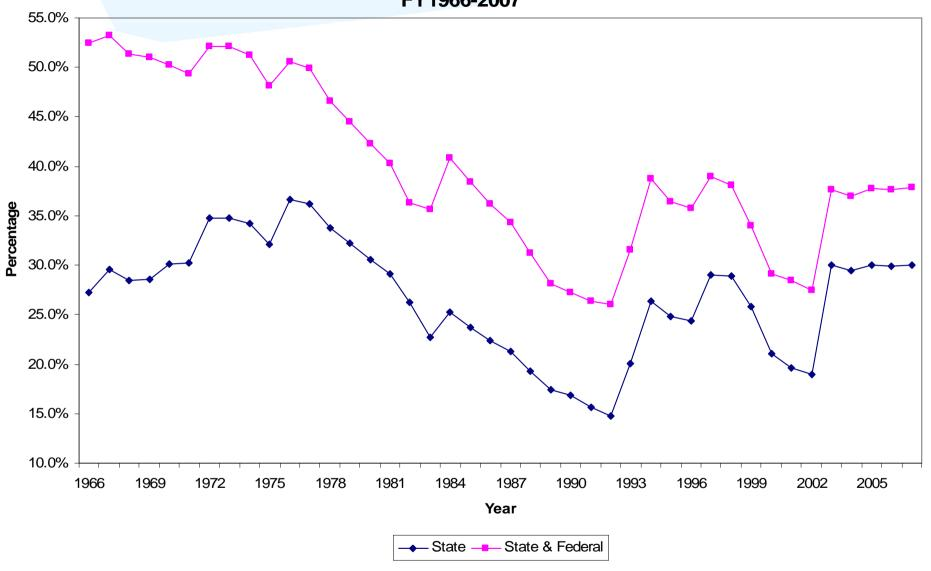
Inflation Adjusted, 1970-2007



□ State Tax □ Fed. Tax □ Settlement Payments ■ Mftr/Dist/Ret



### Cigarette Taxes as Percent of Price in Massachusetts FY1966-2007

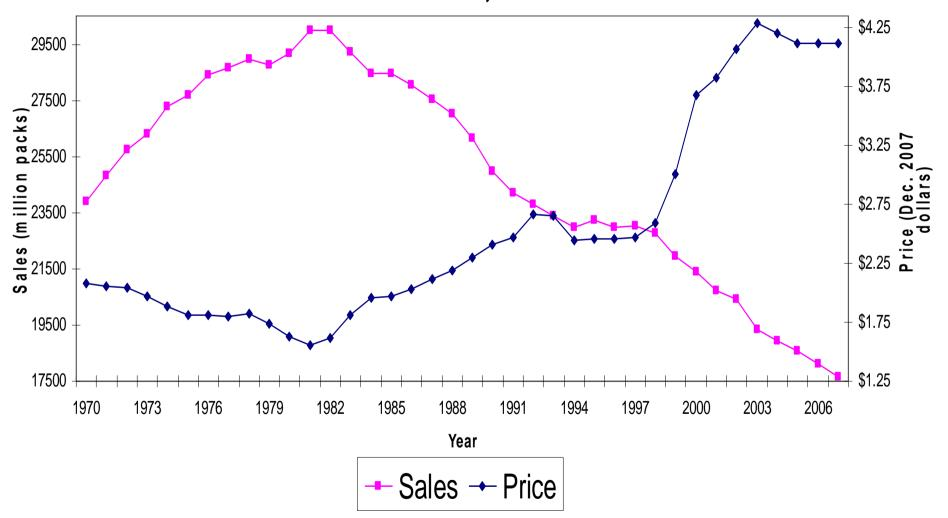




### **Tobacco Taxes and Tobacco Use**

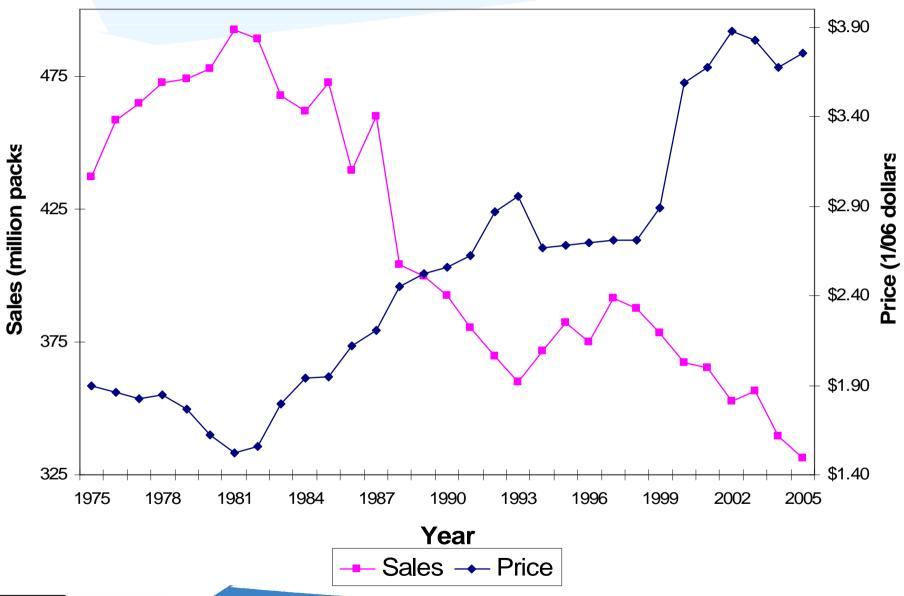
- Higher taxes induce quitting, prevent relapse, reduce consumption and prevent starting.
- Estimates from high-income countries indicate that 10% rise in price reduces overall cigarette consumption by about 4%
  - price elasticity of demand: percentage reduction in consumption resulting from one percent increase in price
  - •Most elasticity estimates in range from -0.25 to -0.5, clustered around -0.4
  - More recent elasticity estimates for tax paid sales significantly higher
    - •Reflects increased tax avoidance/evasion not accounted for in studies

# Cigarette Prices and Cigarette Sales United States, 1970-2007



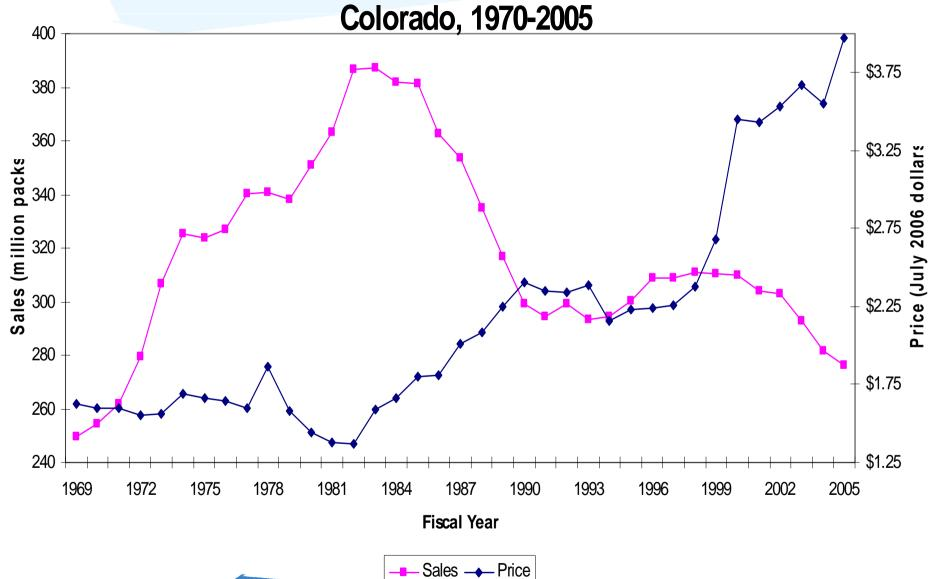


#### Cigarette Sales and Cigarette Prices, Minnesota, 1975-2005



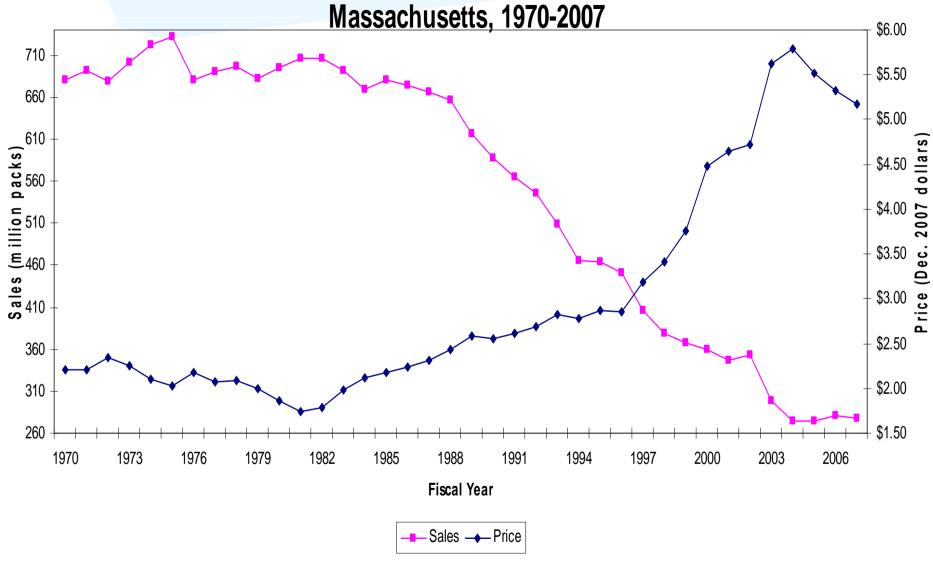


Cigarette Prices and Sales









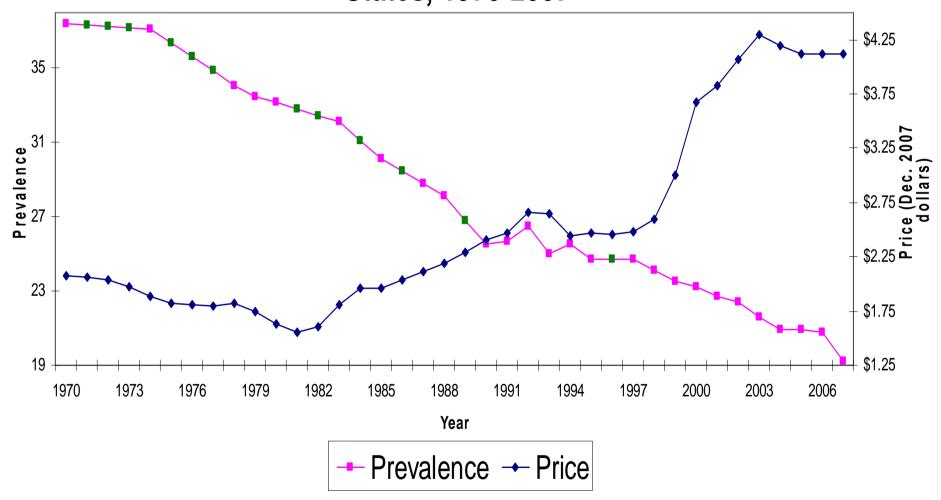


Source: *Tax Burden on Tobacco*, 2007; Connolly, unpublished data; and author's calculations

### **Tobacco Taxes and Tobacco Use**

- Higher taxes induce quitting, prevent relapse, reduce consumption and prevent starting.
  - Estimates from high-income countries indicate that 10% rise in price reduces overall cigarette consumption by about 4%
- About half of impact of price increases is on smoking prevalence; remainder is on average cigarette consumption among smokers
  - •10% rise in price reduces prevalence by about 2%

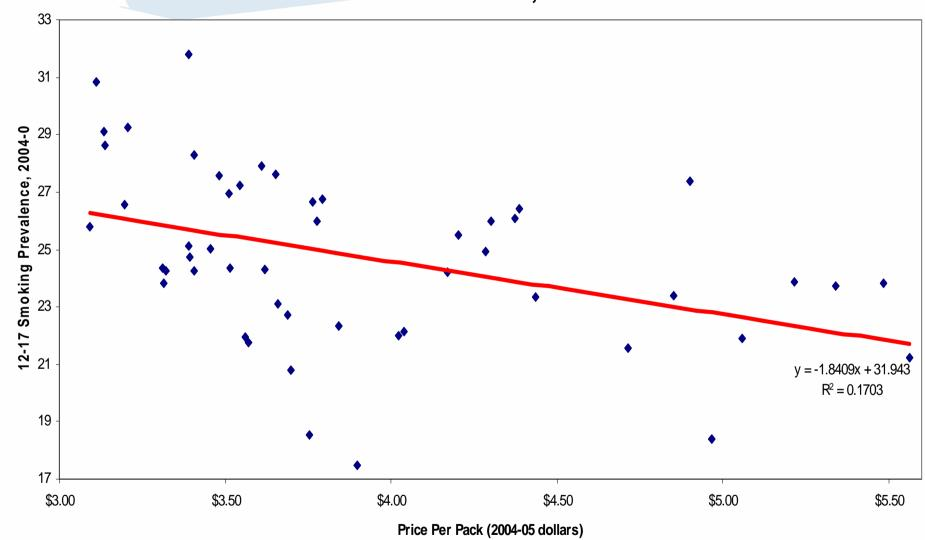
### Cigarette Prices and Adult Smoking Prevalence, United States, 1970-2007





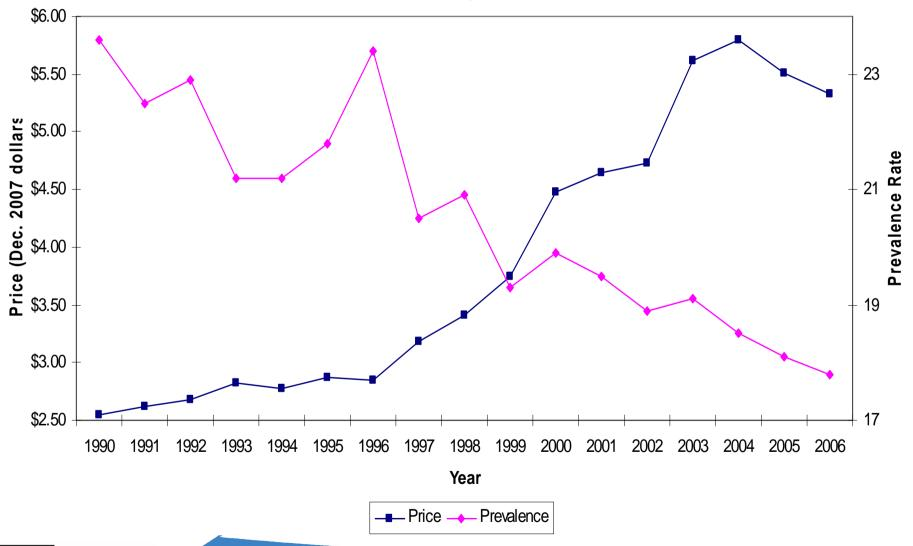
Source: NHIS, *Tax Burden on Tobacco*, 2007, and author's calculations Note: green data points for prevalence are interpolated assuming linear trend

#### Cigarette Prices and Adult (26+) Smoking Prevalence US State-Level Data, 2004-05





### Cigarette Price and Adult Smoking Prevalence in Massachusetts, 1990-2006





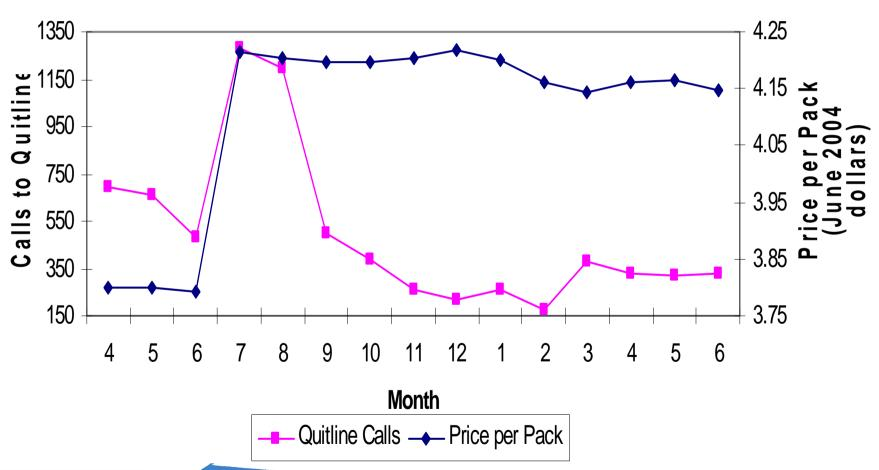
#### **Tobacco Taxes and Tobacco Use**

- Higher taxes induce quitting, prevent relapse, reduce consumption and prevent starting.
- Estimates from high-income countries indicate that 10% rise in price reduces overall cigarette consumption by about 4%
- About half of impact of price increases is on smoking prevalence; remainder is on average cigarette consumption among smokers
- Some evidence of substitution among tobacco products in response to relative price changes

### Cigarette Prices and Smoking Cessation

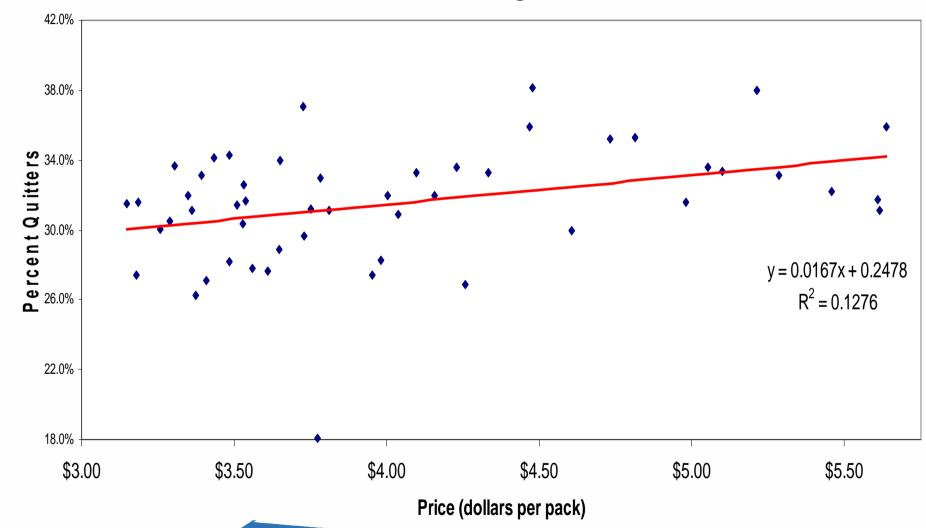
- Growing evidence that higher cigarette prices
   Induce smoking cessation
  - 10% price increase reduces duration of smoking by about 10%
  - 10% price increase raises probability of cessation attempt by 10-12%
  - 10% price increase raises probability of successful cessation by 1-2%
  - Higher cigarette taxes/prices increase demand for NRT and cessation services

# Cigarette Price and Quitline Calls - Illinois, 2002-2003





### Cigarette Prices and Percentage of Ever Smokers Who Have Quit Smoking





## Lower SES populations are more price responsive

- •Economic theory implies greater response to price by lower income persons
- •Growing international evidence shows that smoking is most price responsive in lowest income countries
- •Evidence from U.S. and U.K. shows that cigarette price increases have greatest impact on smoking among lowest income and least educated populations
- •In U.S., for example, estimates indicate that smoking in households below median income level about four times more responsive to price than those above median income level

Implies tax increases may be progressive

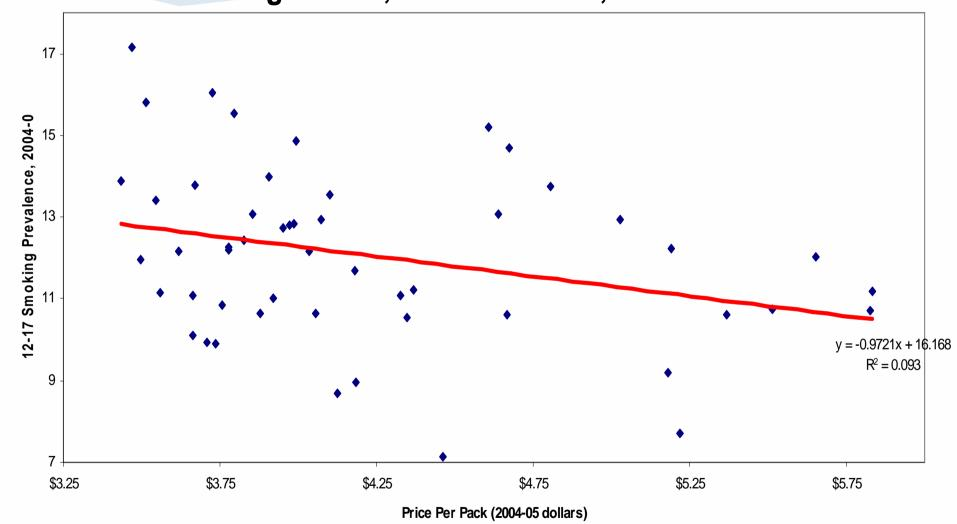
### Young People More Responsive to Price Increases

- Proportion of disposable income youth spends on cigarettes likely to exceed that for adults
- •Peer influences much more important for young smokers than for adult smokers
  - •recent estimates indicate about 1/3 of overall impact of price on youth accounted for by indirect impact through peers
- Young smokers less addicted than adult smokers
- Young people tend to discount the future more heavily than adults
- Other spillover effects
  - •for example, through parental smoking

### **Cigarette Prices And Youth**

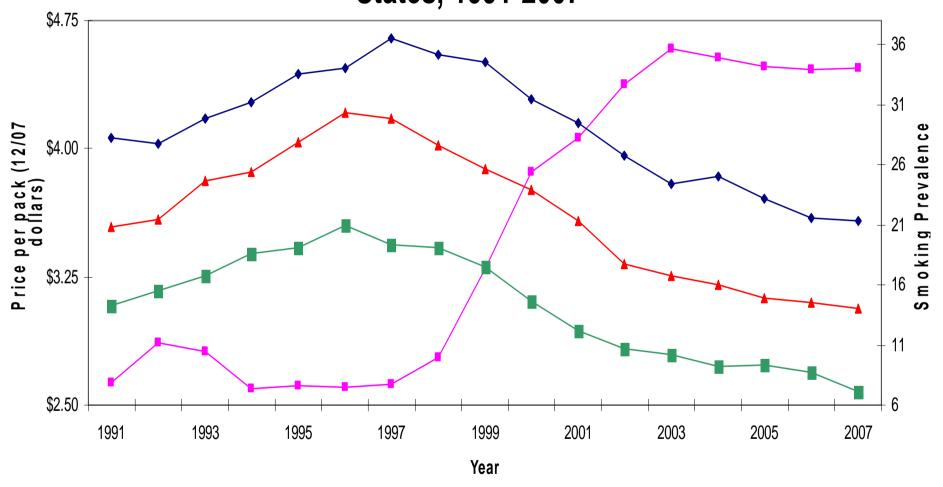
- A 10% increase in price reduces smoking prevalence among youth by nearly 7%
- A 10% increase in price reduces average cigarette consumption among young smokers by over 6%
- Higher cigarette prices significantly reduce teens' probability of becoming daily, addicted smokers; prevent moving to later stages of uptake.
  - 10% price increase reduces probability of any initiation by about 3%, but reduces probability of daily smoking by nearly 9% and reduces probability of heavy daily smoking by over 10%

### Cigarette Prices and Smoking Prevalence Ages 12-17, State-Level Data, 2004-05





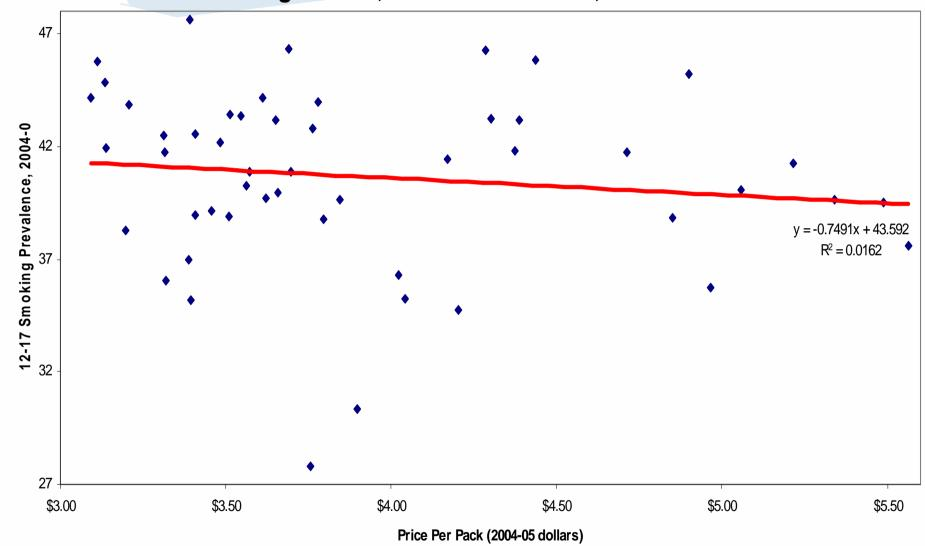
# Cigarette Price and Youth Smoking Prevalence, United States, 1991-2007



Cigarette Price → 12th grade prevalence → 10th grade prevalence → 8th grade prevalence



#### Cigarette Prices and Young Adult Smoking Prevalence Ages 18-25, US State-Level Data, 2004-05





### Support for Tobacco Tax Increases

Generally consistent support among voters for tobacco tax increases

- Greater support when revenues dedicated to tobacco control efforts or other health-related activities
- Often supported by large share of smokers, particularly when tied to efforts to prevent youth smoking initiation
- Support tends to be bipartisan
- Greater support for tobacco tax increases than for other revenue generating measures
- Support tends to be consistent across demographic and socioeconomic groups

# Impact of a Federal Cigarette Tax Increase

Based on these estimate, a \$0.61 per pack increase in the Federal cigarette tax (to \$1.00 per pack) would:

- Reduce cigarette sales by over 1.1 billion packs
- Generate over \$10 billion in new revenues
- Lead over 1.4 million current smokers to quit
- Prevent almost 1.9 million youth from taking up smoking
- Prevent over 900,000 premature deaths caused by smoking
- Generate significant reductions in spending on health care to treat diseases caused by smoking
- Reduce most state tobacco-related revenues

Source: Chaloupka and Tauras, 2006

### Tax Increases and Massachusetts

Based on these estimate, a \$1.00 per pack increase in the Massachusetts state cigarette tax would:

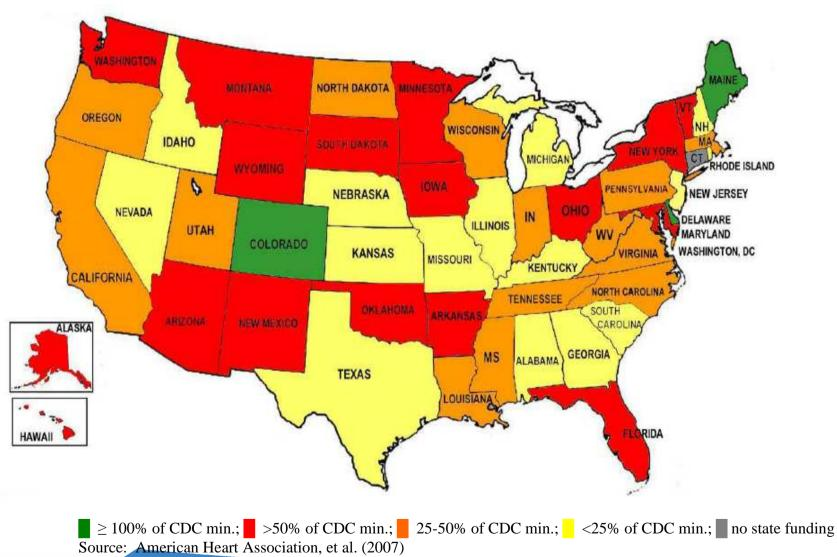
- Reduce cigarette sales by between 26 and 50 million packs per year
- Generate \$150-220 million in new revenues
- Lead between 25,800-34,909 adult smokers to quit
- Prevent between 46,000-61,100 youth from taking up smoking
- Prevent 21,000-27,200 premature deaths caused by smoking
- Generate significant reductions in spending on health care to treat smoking attributable diseases

Source: Campaign for Tobacco-Free Kids, 2008 and author's calculations

### **Earmarked Tobacco Taxes**

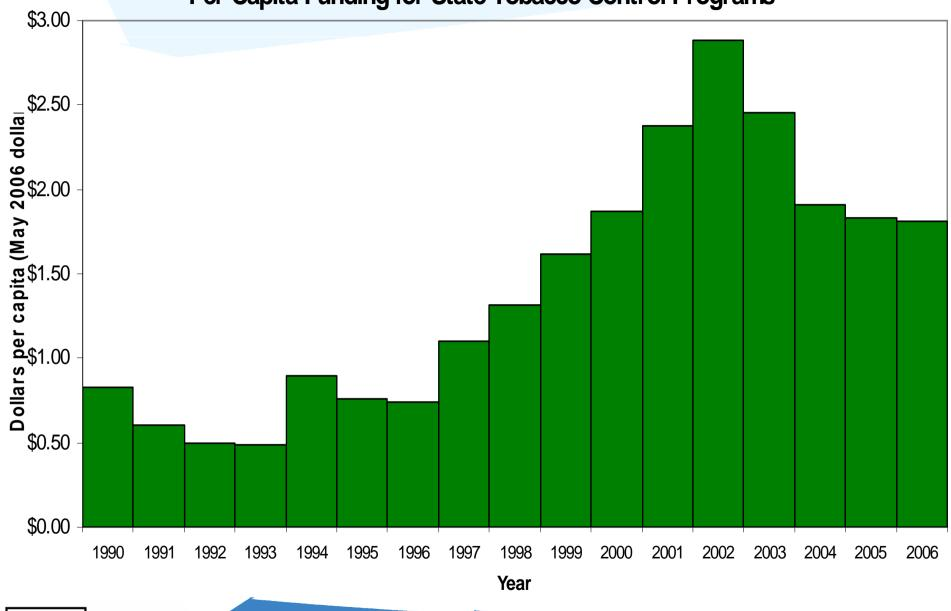
- Many states earmark tobacco tax revenues for comprehensive tobacco control programs
  - •CA 1989 and 1999 ballot initiatives
  - •MA 1993 ballot initiative
  - Several others since
- •Others devote portion of MSA or other settlement revenues to comprehensive programs
- Comprehensive programs support a variety of activities:
  - Anti-smoking advertising
  - Quitlines and other cessation support
  - School based prevention programs
  - Community-based cessation and prevention efforts
  - Much more
- •These activities can add to the impact of tax increases in promoting cessation and preventing initiation

### **Funding for Tobacco Prevention, FY2008**



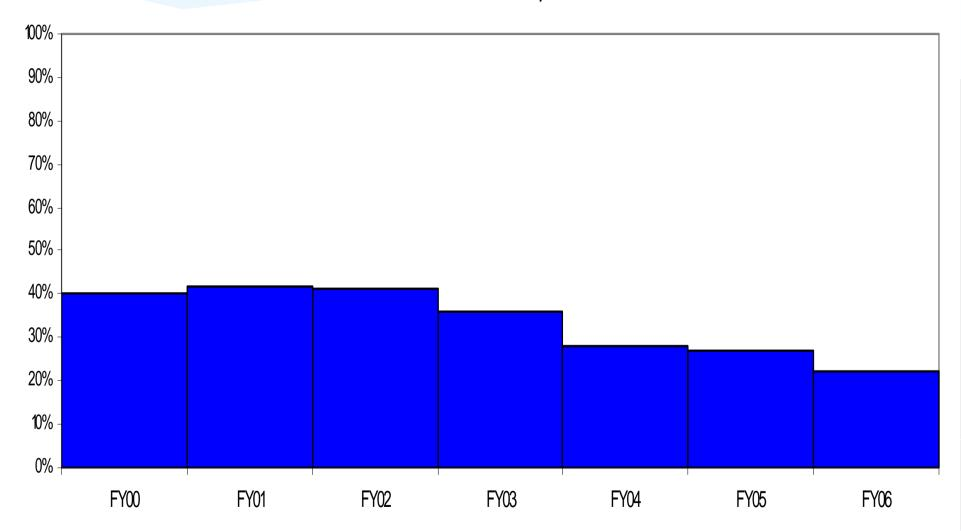






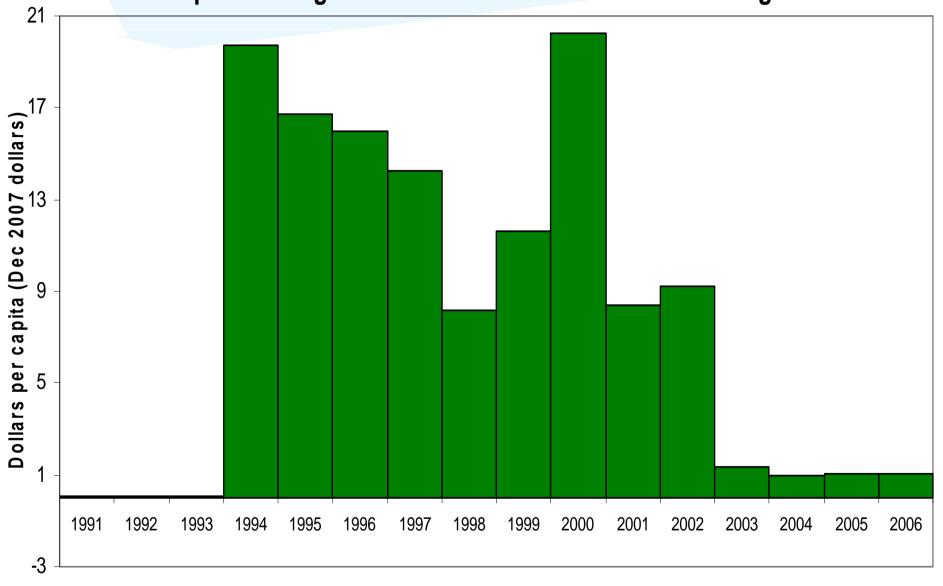


# State Tobacco Control Funding as Percentage of CDC Recommended Minimum, FY00-FY06





## Per Capita Funding for Massachusetts Tobacco Control Programs





Year

# Research Findings – Comprehensive Programs and State Cigarette Sales

- Higher spending on tobacco control efforts significantly reduces cigarette consumption
- Marginal impact of tobacco control spending greater in states with higher levels of cigarette sales per capita; average impact significantly higher in states with larger programs
- Disaggregated program spending suggests that impact of programs focusing on policy change is greater than spending on other programs

Sources: Farrelly, Pechacek and Chaloupka. 2001; Liang et. al 2001

# Research Findings – Comprehensive Programs and Youth Smoking

- Higher spending on tobacco control efforts significantly reduces youth smoking prevalence and cigarette consumption among young smokers
  - estimated effects about 3 times those for adults
- Estimated impact of spending at CDC recommended levels: minimum: 8-9% reduction in youth smoking prevalence; maximum: over 20% reduction
- Estimates suggest that greatest impact is on earlier stages of youth smoking uptake

Sources: Farrelly, et al. 2001; Chaloupka et. al 2001

- Impact on Revenues?
- Impact on Jobs?
- Impact on Tax Evasion/Avoidance?
- •Impact on the poor?

Reality is that tobacco control is one of the "best buys" among health and public health interventions

Impact on Revenues?

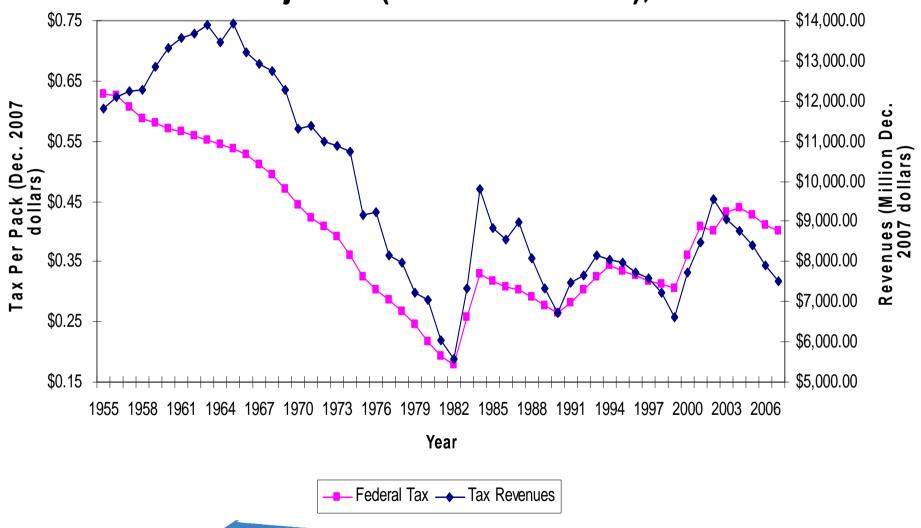
Myth: Government revenues will fall as cigarette taxes rise, since people buy fewer cigarettes

Truth: Cigarette tax revenues rise with cigarette tax rates, even as consumption declines

• Every significant increase in federal and state cigarette taxes has resulted in a significant increase in cigarette tax revenues

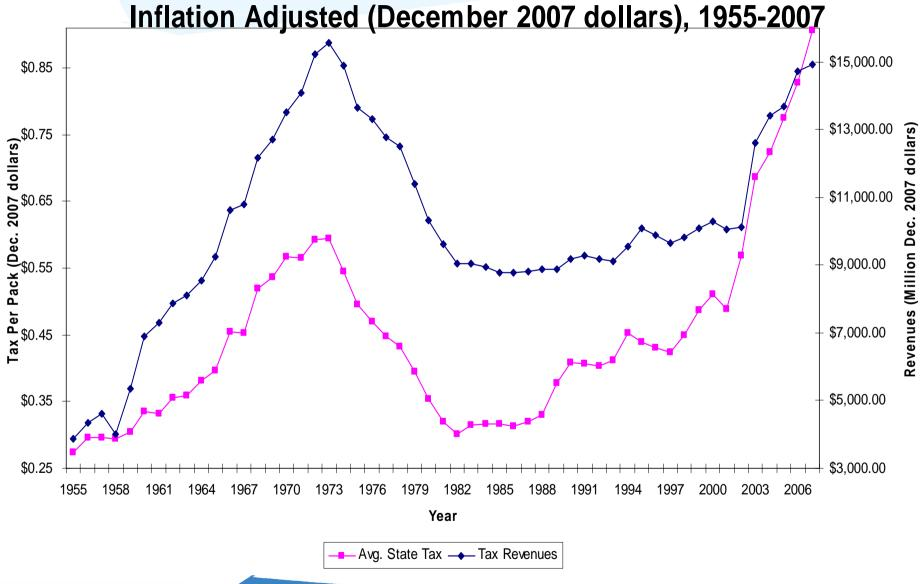
Sources: Sunley, et al., 2000; World Bank, 1999; Farrelly et al., 2003

# Federal Cigarette Tax and Tax Revenues Inflation Adjusted (Dec. 2007 dollars), 1955-2007



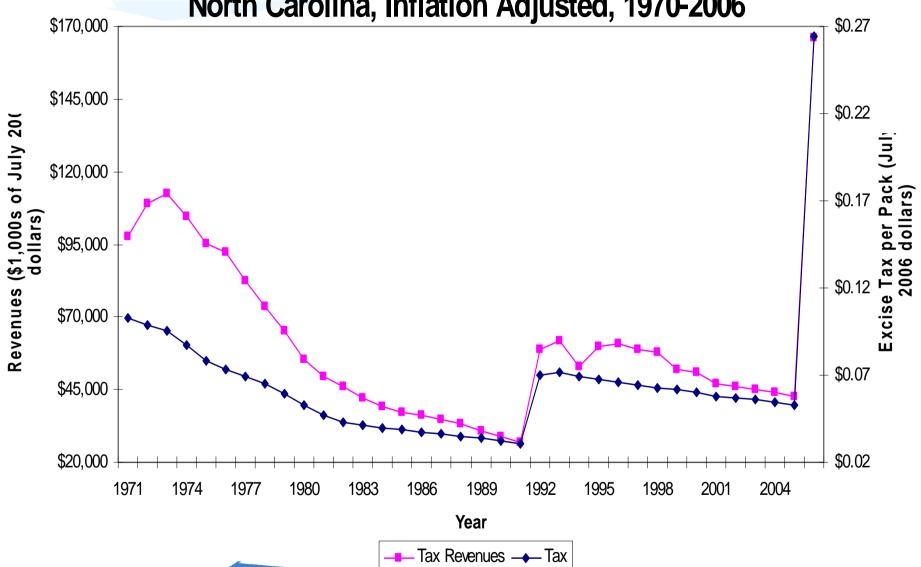


**State Cigarette Taxes and Tax Revenues** 



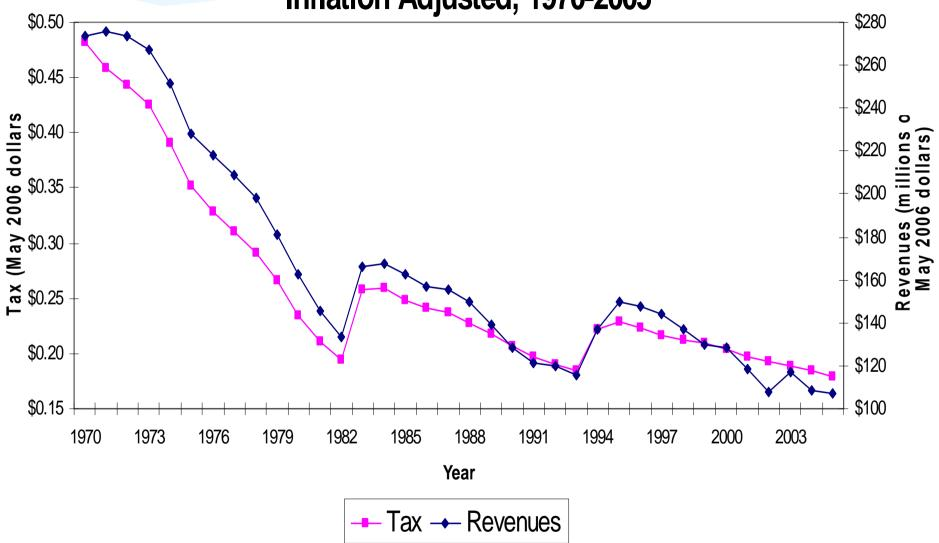


Cigarette Excise Tax and Excise Tax Revenues, North Carolina, Inflation Adjusted, 1970-2006





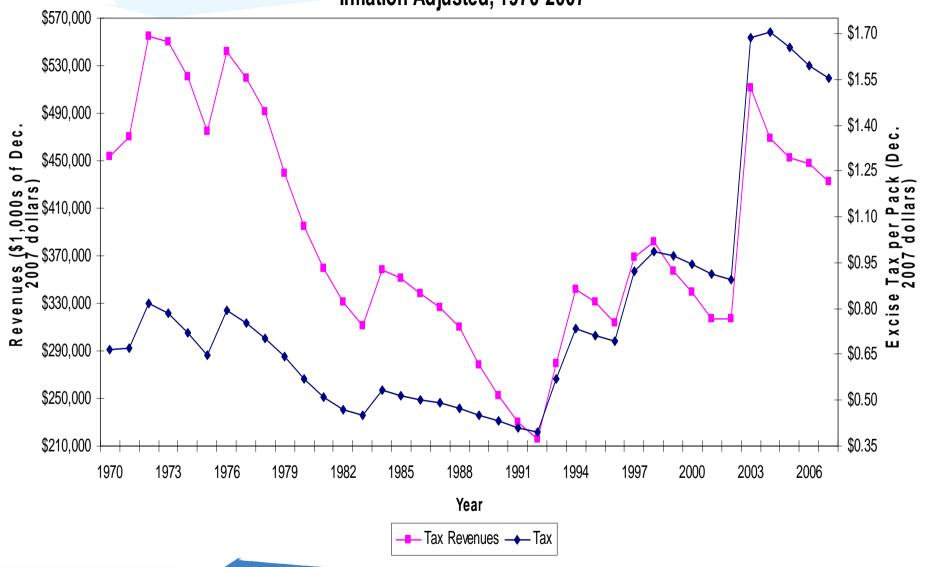
Missouri Cigarette Tax and Tax Revenues, Inflation Adjusted, 1970-2005





## **Cigarette Excise Tax and Tax Revenues in Massachusets**







# Positive Effect of Tax Increases on Revenues Results from:

## Low share of tax in price:

- state taxes account for less than 20% of price
- total taxes account for just over 25% of price
- Implies large tax increase has much smaller impact on price

## Less than proportionate decline in consumption:

• 10% price increase reduces consumption by 4%

## •Example:

- Price \$5.00, State tax \$1.00
- •Doubling of tax raises price to \$6.00 − 20% increase
- •20% price increase reduces sales by 8%
  - •92% of original sales at double the tax increases revenues by more than 80%

# Sustainability of Cigarette Tax Revenues

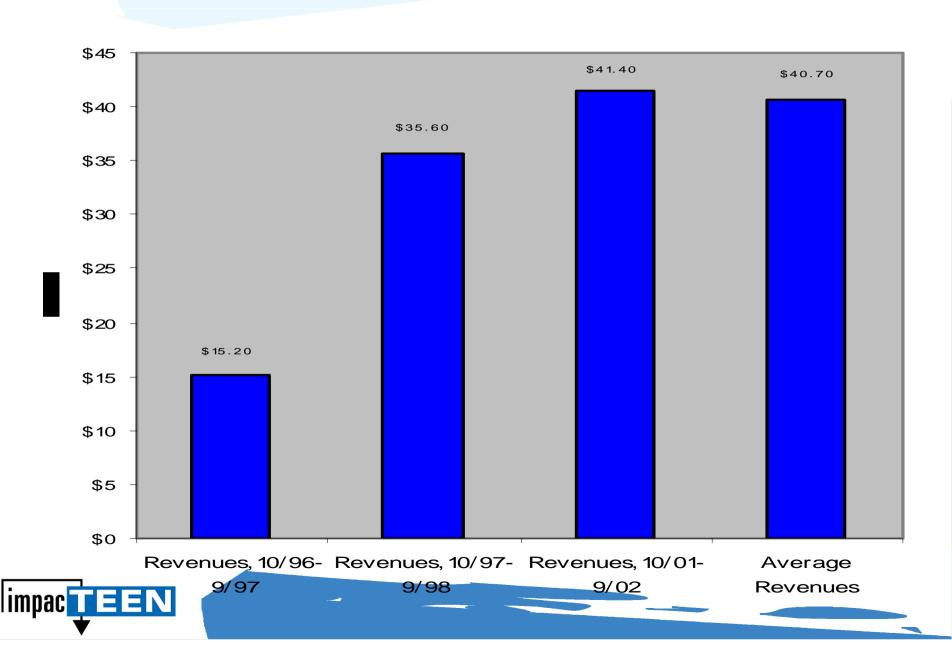
Some suggest increases in revenues won't be sustained over time as consumption declines, tax evasion increases

- Looked at significant state tax increases over past 15 years where increase was maintained for at least 5 years
  - •Separately for states with major tobacco control programs

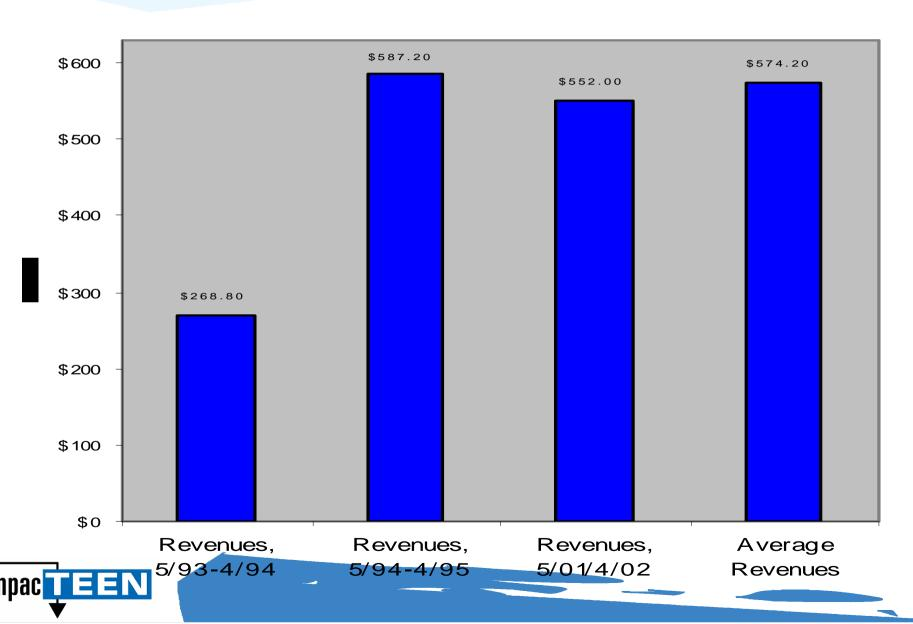
#### •Conclusions:

- All significant state tax increases resulted in significant increases in state tax revenues
  - Nominal increases in revenues sustained over time in states without tobacco control programs
  - Nominal revenues decline over time in states with tobacco control programs, but are significantly higher many years later than prior to tax increase

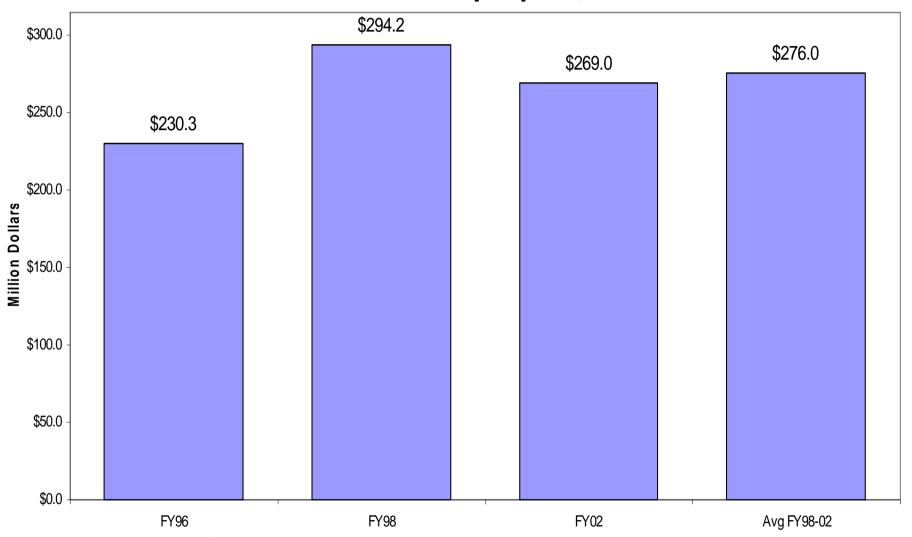
#### Cigarette Excise Tax Revenues, Alaska 29 cents to \$1.00, 10/1/97



# Cigarette Excise Tax Revenues, Michigan 25 cents to 75 cents, 5/1/94



# Cigarette Tax Revenues, Massachusetts, FY1996-FY2002 51 cents to 76 cents per pack, 10/1/96





# Cigarette Tax Revenues, Massachusetts, FY2002-FY2007, 76 cents to \$1.51 per pack, 7/25/02





Source: Connolly, unpublished data, and author's calculations

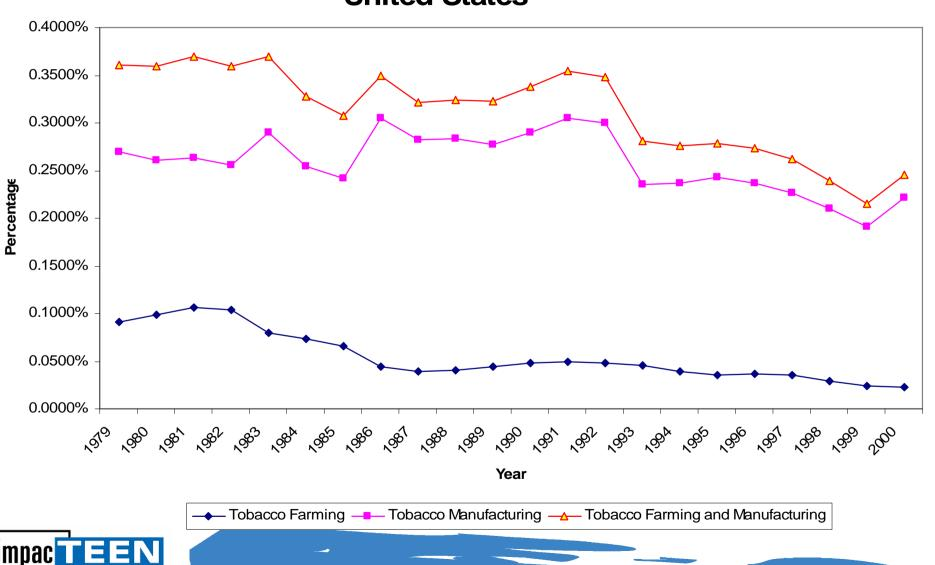
Impact on Jobs?

Myth: Higher tobacco taxes and tobacco control generally will result in substantial job losses

Truth: Money not spent on tobacco will be spent on other goods and services, creating alternative employment

- Presence does not imply dependence
- •Many countries/states will see net gains in employment as tobacco consumption falls

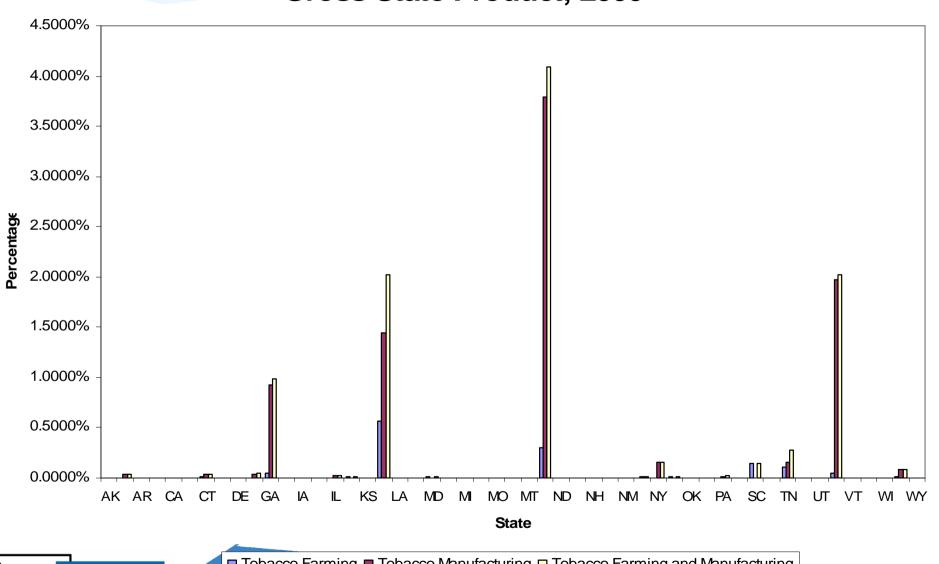
## **Tobacco Farming and Manufacturing as Share of Gross Domestic Product, United States**





Source: Chaloupka et al., 2007

## **Tobacco Farming and Manufacturing as Share of Gross State Product, 2000**





■ Tobacco Farming ■ Tobacco Manufacturing ■ Tobacco Farming and Manufacturing

Impact on Jobs?

Warner et al., JAMA, 1996; Warner and Fulton, JAMA, 1994

- For Michigan (1994 study), overall employment rises as tobacco consumption falls
- •For US (1996 study):
  - •8 non-tobacco regions: employment rises as tobacco consumption falls
  - "Tiny" decline in employment in tobacco region as tobacco consumption falls nationally
- •Several state specific studies (including NH, VA, MD) find no negative impact on employment from tobacco tax increases or other tobacco control efforts
  - Similar evidence from several other countries.

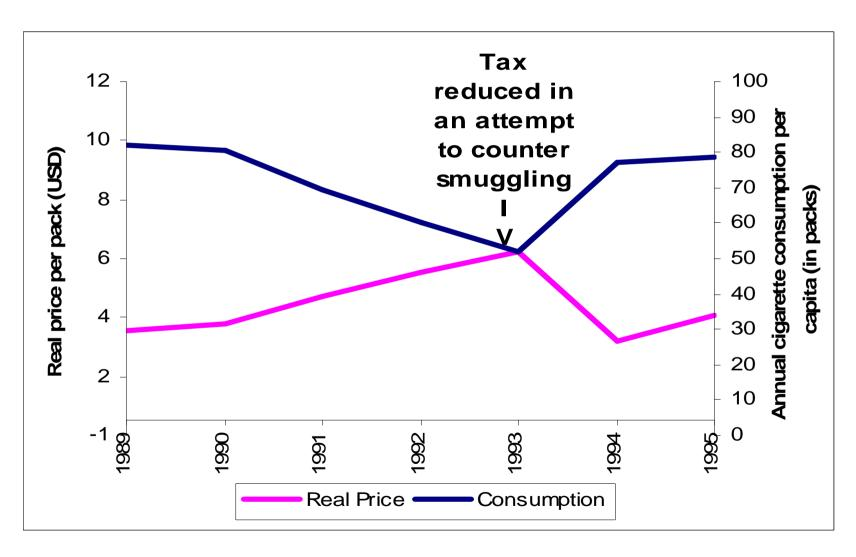
Impact on Tax Evasion?

Myth: Tax evasion negates the effects of increases in tobacco taxes

Truth: Even in the presence of tax evasion, tax increases reduce consumption and raise revenues

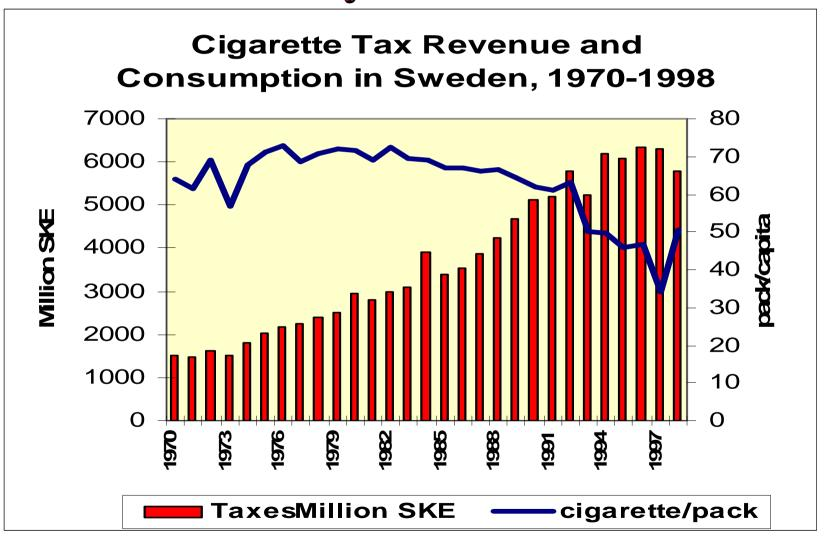
- Extent of tax evasion often overstated
- •Other factors important in explaining level of tax evasion
- Effective policies exist to deter tax evasion

# Canada Sharply Reduced Taxes in 1993



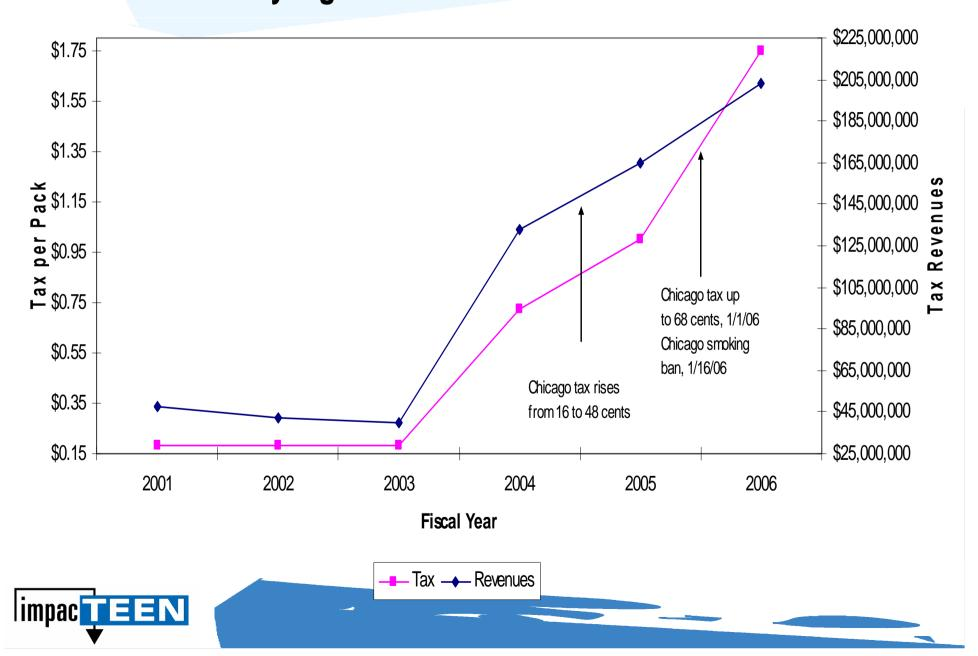
Source: World Bank, 2003

# Sweden Reduced Cigarette Taxes by 17% in 1998



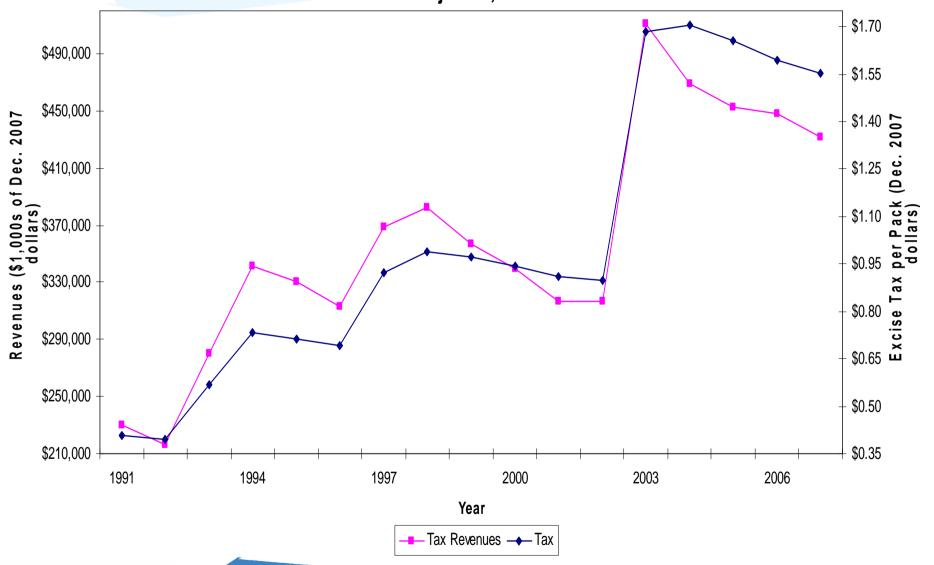
Source: World Bank, 2003

# **Cook County Cigarette Tax and Tax Revenues - FY01-FY06**



## **Cigarette Excise Tax and Tax Revenues in Massachusets**

Inflation Adjusted, 1991-2007



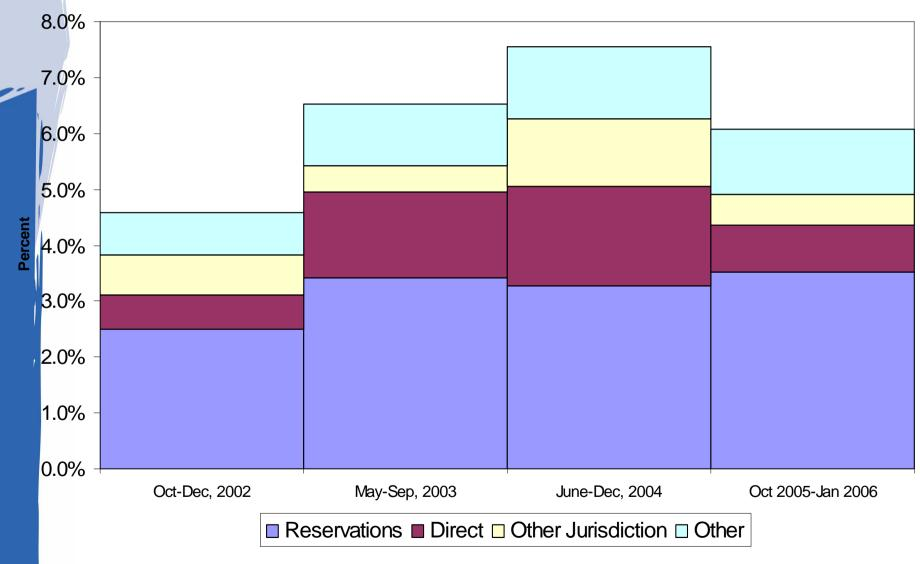


Extent of Tax Evasion?

## International Tobacco Control Policy Evaluation Study

- Longitudinal cohort study of smokers in many countries
  - Original 4-country study focused on US, UK, Canada and Australia
  - Added Ireland, Malaysia, Thailand, China, Korea; others in preparation/planning
  - Approximately 2,000 smokers surveyed in each country in each wave
    - Detailed information collected on smoking behavior and variety of related issues
      - Cigarette purchase patterns/sources

#### Percent of Smokers' Last Cigarette Purchase from Untaxed or Lower Taxed Sources



Source: International Tobacco Control Policy Evaluation Study, US Survey, Waves 1-4

## Efforts to Curb Tax Evasion

- Many focused on Internet, phone and mail order sales:
  - Outright ban on direct sales (e.g. New York state policy
  - Major shipping companies (e.g. UPS, Federal Express) agree not to ship cigarettes to consumers
    USPS hasn't established similar policy
  - Major credit card companies agree to ban use of credit cards for direct cigarette purchases
  - •States apply Jenkins Act to identify direct purchasers and to collect taxes due
    - Promising approach based on early data from several states
    - MA collected over \$4.6 million in FY07

## Efforts to Curb Tax Evasion

- Reservation sales similar focus in some states
  - •Some states (e.g. MN) impose tax on reservation sales with refund to reservation residents
  - •Other states (e.g. WA) enter into "compacts" with tribes that result in comparable taxes imposed on reservation sales with most/all of revenues kept by tribe
  - Others apply different tax stamps for cigarettes sold to residents and non-residents of reservations
    - Quota for expected resident consumption

## Efforts to Curb Tax Evasion

- High-Tech Efforts
  - Adoption of sophisticated tax stamps
    - Harder to counterfeit
    - •Contain information allowing better tracking of cigarettes through distribution channels
    - Easier to implement enforcement actions
  - California:
    - Adopted 2002; fully implemented 2005
    - Coupled with better licensing standards
    - Can be examined with hand-held scanners
    - •Thousands of compliance checks, hundreds of citations
    - •Generated over \$124 million in revenues during 20 month period (mid-2004 through late 2005)

Regressivity?

Myth: Cigarette tax increases will negatively impact on the lowest income populations

Truth: Poor smokers bear disproportionate share of health consequences from smoking and are more responsive to price increases

- Should consider progressivity or regressivity of overall fiscal system
- Negative impact can be offset by use of new revenues to support programs targeting population or protect funding for current programs

### **Conclusions**

Substantial increases in tobacco excise taxes lead to large reductions in tobacco use and, in the long run, reduce the public health toll caused by tobacco use.

Additional reductions in overall smoking and in the prevalence of youth smoking result when tax increases are coupled with comprehensive tobacco control efforts.

Arguments about economic consequences of tobacco control and tax increases misleading, overstated, or false

http://www.impacteen.org
http://www.tobaccoevidence.net
http://www.uic.edu/~fjc
fjc@uic.edu